Part II Money and Public Finance Lecture 8 Zero lower bound issues

Leopold von Thadden
European Central Bank and University of Mainz

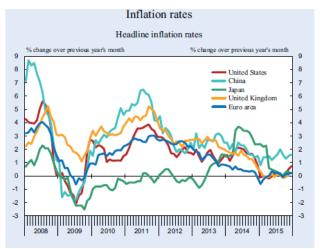
Monetary and Fiscal Policy Issues in General Equilibrium
Summer 2021

- Since the intensification of the financial crisis in autumn 2008, major central banks are constrained by the zero lower bound on their policy rates
- Consequently, central banks have embarked on non-standard monetary policies, ie
 policies which go beyond the standard interest-rate channel and operate through the expansion and composition of CB balance sheets
- This lecture explains why it is a significant challenge to ensure the effectiveness of non-standard monetary policies
- This is most easily seen by understanding the logic of the Eggertsson-Woodford irrelevance result of open-market operations at the zero bound

Key references:

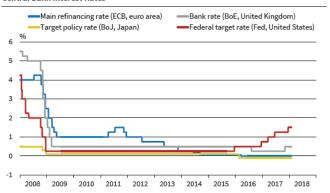
- Eggertsson, G. and Woodford, M., The zero bound on interest rates and optimal monetary policy, *Brookings papers on Economic Activity*, 1, 139 -211, 2003.
- Eggertsson, G. and Woodford, M., Policy options in a liquidity trap, American Economic Review, 94/2, 76-79, 2004.
- Curdia, V. and Woodford, M., The Central-Bank Balance Sheet as an Instrument of Monetary Policy, *Journal of Monetary Economics*, 58, 1, 47-74, 2011.

Inflation rates



Central bank policy rates

Central Bank Interest Rates

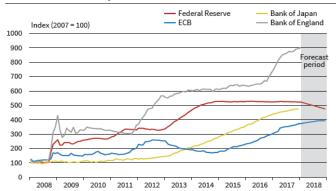


Source: European Central Bank; Federal Reserve Bank of St. Louis; Bank of England; Bank of Japan; last accessed on 27 January 2018.



Central bank balance sheets

Balance Sheets Sizes of Major Central Banks



Source: Federal Reserve; Bank of Japan; European Central Bank; Bank of England; Swiss National Bank; last accessed on 27 January 2018; EEAG calculations and forecast.

C CESifo

Benchmark: Irrelevance of open-market operations Overview of the Eggertsson-Woodford model

MIU model with:

- satiation level of real balances if i = 0
- complete financial markets
- representative agent
- no capital
- nominal price rigidities à la Calvo (1983)

Monetary policy:

- follows Taylor-rule as long as i > 0
- at i = 0: monetary policy may switch to a monetary base-supply rule ('quantitative easing')

Question:

→ Does quantitative easing represent an additional tool of monetary policy at the zero bound (i = 0)?

Problem of the representative household:

Benchmark economy: Irrelevance result

$$\max \quad E_t \sum_{T=t}^{\infty} \beta^{T-t} \left[u(C_T, M_T/P_T; \xi_T) - \int_0^1 v(H_T(j); \xi_T) dj \right]$$

subject to the budget constraint:

$$E_{t} \sum_{T=t}^{\infty} Q_{t,T} \left[P_{T} C_{T} + \frac{i_{T}}{1+i_{T}} M_{T} \right]$$

$$\leq W_{t} + E_{t} \sum_{T=t}^{\infty} Q_{t,T} \left[\int_{0}^{1} \Pi_{T}(i) di + \int_{0}^{1} w_{T}(j) H_{T}(j) dj - T_{T}^{h} \right]$$

Dixit-Stiglitz aggregate of consumption and Dixit-Stiglitz price index:

$$C_{t} = \left[\int_{0}^{1} c_{t}(i)^{\frac{\theta}{\theta-1}} di \right]^{\frac{\theta-1}{\theta}}$$

$$P_{t} = \left[\int_{0}^{1} p_{t}(i)^{1-\theta} di \right]^{\frac{1}{1-\theta}}$$
(1)

 ξ_{t} : vector of preference shocks



Demand side of equilibrium conditions (anticipating: $Y_t = C_t$):

Consumption-Euler equation:

$$u_c(Y_t, M_t/P_t; \xi_t) = \beta E_t \left[u_c(Y_{t+1}, M_{t+1}/P_{t+1}; \xi_{t+1})(1+i_t) \frac{P_t}{P_{t+1}} \right]$$
(2)

Optimal choice of real balances:

$$\frac{u_m(Y_t, M_t/P_t; \xi_t)}{u_c(Y_t, M_t/P_t; \xi_t)} = \frac{i_t}{1 + i_t}$$

Assume:

 \rightarrow if $i_t > 0$ this eqn has a unique solution of real balances $L(Y_t, i_t; \xi_t)$

 \rightarrow at $i_t = 0$: existence of satiation level, ie $L(Y, 0; \xi) = \overline{m}(Y; \xi)$ is the minimum level of real balances at which $u_m = 0$ so that L is continuous at i = 0, leading to the complementary slackness condition:

$$\frac{M_t}{P_t} \geq L(Y_t, i_t; \xi_t) \tag{3}$$

$$i_t \geq 0$$
 (4)

$$\left[\frac{M_t}{P_t} - L(Y_t, i_t; \xi_t)\right] \cdot i_t = 0$$

Demand side of equilibrium conditions (anticipating: $Y_t = C_t$):

Boundary conditions for optimal expenditure plans:

$$E_t \sum_{T=t}^{\infty} \beta^{T-t} \left[u_c(Y_T, M_T/P_T; \xi_T) \cdot Y_T + u_m(Y_T, M_T/P_T; \xi_T) \cdot M_T/P_T \right] < \infty$$

$$\lim_{T \to \infty} \beta^{T-t} E_t \left[u_c(Y_T, M_T / P_T; \xi_T) \cdot D_T / P_T \right] = 0 \tag{6}$$

→ these egns have the structure of implementability constraints, ie we have substituted out for prices in the HH budget constraint, using the FOCs and anticipating that the equilibrium stochastic discount factor will be written as (see eq (8) below):

$$Q_{t,T} = \beta^{T-t} \frac{u_c(Y_T, M_T/P_T; \xi_T)}{u_c(Y_t, M_t/P_t; \xi_t)}$$

notice: $D_t = B_t + M_t$: nominal value of all government liabilities (base money plus government debt) held by the private sector

(5)

Supply side of equilibrium conditions:

Goods market equilibrium (for each differentiated good i in some industry j):

$$y_t(i) = A_t \cdot f[h_t(i)]$$

Nominal profits of supplier of good *i*:

$$\Pi\left[p_t(i), p_t^j, P_t, Y_t, M_t/P_t; \widetilde{\boldsymbol{\xi}}_t\right] = p_t(i) \cdot Y_t \cdot (p_t(i)/P_t)^{-\theta} - w_t(i) \cdot h_t(i)$$

where

$$h_t(i) = f^{-1} [y_t(i)/A_t] = f^{-1} [Y_t \cdot (p_t(i)/P_t)^{-\theta}/A_t]$$

and (using the FOC of the optimal labour supply):

$$w_t(i) = \frac{v_h \left(f^{-1} \left[Y_t \cdot \left(p_t^j / P_t \right)^{-\theta} / A_t \right]; \xi_t \right)}{u_c(Y_t, M_t / P_t; \xi_t)} \cdot P_t$$

 $\widetilde{\xi}_t$: full vector of disturbances, encompassing both technology shocks and preference shocks (ξ_t)

Supply side of equilibrium conditions:

Calvo pricing:

 α : fraction of industries with unchanged prices

 p_t^* : new price, set in all industries allowed to revise prices

$$E_{t} \sum_{T=t}^{\infty} \alpha^{T-t} Q_{t,T} \Pi_{1} \left[p_{t}^{*}, p_{t}^{*}, P_{T}, Y_{T}, M_{T} / P_{T}; \widetilde{\xi}_{T} \right] = 0$$
 (7)

Stochastic discount factor:

$$Q_{t,T} = \beta^{T-t} \frac{u_c(Y_T, M_T/P_T; \xi_T)}{u_c(Y_t, M_t/P_t; \xi_t)}$$
(8)

Law of motion of aggregate price index:

$$P_{t} = \left[(1 - \alpha)(p_{t}^{*})^{1-\theta} + \alpha P_{t-1}^{1-\theta} \right]^{\frac{1}{1-\theta}}$$
 (9)

Monetary policy:

Taylor rule:

$$i_t = \phi(P_t/P_{t-1}, Y_t; \widetilde{\xi}_t)$$
 (10)

- \rightarrow Assume: $\phi \ge 0$ for all values of its arguments
- \rightarrow eq (10) implies a unique path of the monetary base, as long as $\phi > 0$
- \rightarrow if $\phi = 0$, eq (10) implies only a lower bound on M, but effectiveness of 'quantitative easing' to be studied by switch to eq (11), ie

Monetary base-supply rule:

$$M_t = P_t \cdot L\left(Y_t, \phi(P_t/P_{t-1}, Y_t; \widetilde{\boldsymbol{\xi}}_t); \widetilde{\boldsymbol{\xi}}_t\right) \cdot \psi(P_t/P_{t-1}, Y_t; \widetilde{\boldsymbol{\xi}}_t), \tag{11}$$

where the multiplicative factor ψ satisfies:

$$\begin{array}{lcl} \psi(P_t/P_{t-1},Y_t;\widetilde{\boldsymbol{\xi}}_t) & = & 1 & \text{if } \phi(P_t/P_{t-1},Y_t;\widetilde{\boldsymbol{\xi}}_t) > 0 \\ \psi(P_t/P_{t-1},Y_t;\widetilde{\boldsymbol{\xi}}_t) & \geq & 1 & \text{otherwise} \end{array}$$

Monetary policy:

Which assets to be bought by CB when it varies the monetary base ?

ightarrow non-restrictive assumption: any of k different types of securities, distinguished by exogenously given state-contingent returns

Vector of central bank portfolio shares in state-contingent assets:

$$\omega_t^m = \omega^m(P_t/P_{t-1}, Y_t; \widetilde{\xi}_t)$$
 (12)

- \rightarrow components of vector $\boldsymbol{\omega}_t^{\textit{m}}$ sum to 1
- \rightarrow nominal value of CB holdings of various securities (at the end of period t):

$$M_t \cdot \omega_t^m$$

Asset pricing:

State-dependent pay-off structure of securities:

A vector of asset holdings \mathbf{z}_{t-1} at the end of period t-1 delivers in period t: $\mathbf{a}_{t}^{\prime}\mathbf{z}_{t-1}$ units of money and $\mathbf{b}_{t}'\mathbf{z}_{t-1}$ units of consumption goods and a vector $\mathbf{F}_t \mathbf{z}_{t-1}$ of securities tradeable in period-t asset markets

Gross nominal return on *jth* **asset** between t-1 and t:

$$R_t(j) = \frac{a_t(j) + P_t b_t(j) + \mathbf{q}_t' \mathbf{F}_t(\cdot, j)}{q_{t-1}(j)},$$
(13)

where \mathbf{q}_t is the vector of nominal asset prices in period-t trading Absence of arbitrage opportunities implies:

$$\mathbf{q}_t' = \sum_{T>t+1}^{\infty} E_t Q_{t,T} \left[\mathbf{a}_t' + P_t \mathbf{b}_t' \right] \prod_{s=t+1}^{T-1} \mathbf{F}_s$$
 (14)

Benchmark economy: Irrelevance result

Asset pricing:

Example 1: One-period riskless nominal bond $b_t(j)$ and $\mathbf{F}_t(\cdot,j)$ are zero in all states, while $a_t(j)$ is the same in all states

Example 2: One period real (or indexed) bond $a_t(j)$ and $\mathbf{F}_t(\cdot,j)$ are zero in all states, while $b_t(j)$ is the same in all states

Monetary policy (continued):

Nominal transfer of CB to Treasury in period *t*:

$$T_t^{cb} = \mathbf{R}_t' \omega_{t-1}^m M_{t-1} - M_{t-1}, \tag{15}$$

assuming that no interest is paid on base money and with the vector of returns \mathbf{R}_t as defined in eq (13)

Fiscal policy:

 \rightarrow Recall: $D_t = B_t + M_t$ denotes nominal value of all government liabilities (base money M_t plus government debt B_t) held by the private sector

 \rightarrow Assume: gov't debt can be issued through different types j of securities with portfolio share ω_i^f , implying the gov't budget constraint

$$D_{t} = \mathbf{R}_{t}' \omega_{t-1}^{f} B_{t-1}^{S} - T_{t}^{cb} - T_{t}^{h},$$

where T_t^h denotes the primary surplus and B_t^S denotes the sum of all government debt held by the private sector and the central bank

 \rightarrow securities issued by gov't (with weights ω^f) form a subset of those the CB may purchase (with weights ω^m)

Fiscal policy:

Fiscal policy rule 1) determines the evolution of D_t :

$$\frac{D_t}{P_t} = d\left(\frac{D_{t-1}}{P_{t-1}}, \frac{P_t}{P_{t-1}}, Y_t, \widetilde{\xi}_t\right)$$
(16)

Fiscal policy rule 2) specifies the composition of B_t :

$$\boldsymbol{\omega}_{t}^{f} = \boldsymbol{\omega}^{f} \left(\frac{P_{t}}{P_{t-1}}, Y_{t}, \widetilde{\boldsymbol{\xi}}_{t} \right) \tag{17}$$

Benchmark: Irrelevance of open-market operations

Rational expectations equilibrium:

is defined as a set of stochastic processes $\{p_t^*, P_t, Y_t, i_t, \mathbf{q}_t, M_t, \omega_t^m, D_t, \omega_t^f\}$,

satisfying the demand and supply side conditions, the asset-pricing equations and the monetary and fiscal policy specifications listed above and

with each variable specified as a function of the history of exogenous disturbances $(\tilde{\xi})$

Benchmark: Irrelevance of open-market operations

Irrelevance result:

Instead of the complete set

$$\left\{p_t^*, P_t, Y_t, i_t, \mathbf{q}_t, M_t, \boldsymbol{\omega}_t^m, D_t, \boldsymbol{\omega}_t^f\right\}$$

consider the subset

$$\{p_t^*, P_t, Y_t, i_t, \mathbf{q}_t, D_t\},\$$

leading to:

Proposition (Eggertsson and Woodford, 2003, p. 157):

The set of paths for the variables $\{p_t^*, P_t, Y_t, i_t, \mathbf{q}_t, D_t\}$ that are consistent with the existence of a rational expectations equilibrium is independent of the specification of the functions ψ (eq 11), ω^m (eq 12), and ω^f (eq 17).

Irrelevance result:

Implication of the Eggertsson-Woodford proposition:

At the zero bound (i = 0) the RE equilibrium is independent of:

i) the extent to which quantitative easing is used (ie the **length of the CB balance sheet**)

and

ii) the nature of assets that the CB buys through open-market operations (ie the **portfolio composition of the CB balance sheet**)

Irrelevance result:

Sketch of the proof, using 2 main insights:

Insight 1 (concerning ψ):

Each of the equilibrium conditions can be written in a way that no longer makes reference to the money supply

Insight 2 (concerning ω^m and ω^f):

As long as FP determines the path of total privately held government liabilities D_t/P_t through a rule of type eq (16), the portfolio shares ω^m and ω^f do not matter

Irrelevance result:

Background for insight 1 (concerning ψ):

Benchmark economy: Irrelevance result

 M_t , as specified by the monetary base-supply rule (eq 11), affects the equilibrium conditions (2), (5), (6), (7), (8), and (14) through M_t/P_t in two distinct ways:

(i)
$$u_c(Y_t, M_t/P_t; \xi_t)$$
 (ii) $u_m(Y_t, M_t/P_t; \xi_t) \cdot M_t/P_t$

ad term i): because of satiation, for $m \ge L(Y, 0; \xi) = \overline{m}(Y; \xi)$ holds

$$u(Y, m; \xi) = u(Y, \overline{m}(Y; \xi); \xi),$$

implying $u_c(Y, m; \xi) = u_c(Y, \overline{m}(Y; \xi); \xi)$.

Hence, the term $u_c(Y_t, M_t/P_t; \xi_t)$ can be replaced against

$$\lambda\left(Y_{t},P_{t}/P_{t-1},\widetilde{\boldsymbol{\xi}}_{t}\right)\equiv u_{c}\left(Y_{t},L\left(Y_{t},\phi(P_{t}/P_{t-1},Y_{t};\widetilde{\boldsymbol{\xi}}_{t});\boldsymbol{\xi}_{t}\right);\boldsymbol{\xi}_{t}\right),$$

using that eq (3) holds as strict equality at all levels of real balances at which u_c depends on them. Hence, we can write u_c independently of ψ .

Irrelevance result:

Background for insight 1 (concerning ψ):

ad term ii): Similarly, the term $u_m(Y_t, M_t/P_t; \xi_t) \cdot M_t/P_t$ can be replaced against

$$\begin{split} &\mu\left(Y_t,P_t/P_{t-1},\widetilde{\boldsymbol{\xi}}_t\right)\\ &\equiv &u_m(Y_t,L(Y_t,\phi(P_t/P_{t-1},Y_t;\widetilde{\boldsymbol{\xi}}_t);\boldsymbol{\xi}_t);\boldsymbol{\xi}_t)\cdot L\left(Y_t,\phi(P_t/P_{t-1},Y_t;\widetilde{\boldsymbol{\xi}}_t);\boldsymbol{\xi}_t\right), \end{split}$$

since M_t/P_t must equal $L\left(Y_t,\phi(P_t/P_{t-1},Y_t;\widetilde{\boldsymbol{\xi}}_t);\boldsymbol{\xi}_t\right)$ below the satiation level, whereas $u_m = 0$ otherwise.

Irrelevance result: Comments and intuition - Remark I

Does the IRR-result not ignore portfolio balance effects?

No

- → CB can issue base money to buy assets with different risk characteristics
- → Yet, asset pricing theory, in a GE model with a representative agent, precludes portfolio effects
- → Why? the overall risk in the economy remains unchanged and agents cannot 'escape' the requirement that private and public sector budget constraints must be consistently linked
- → Crucial for this reasoning to go through: base money offers at the margin no liquidity premium (ie is without non-pecuniary returns). This assumption will be satisfied at the zero bound.

(on this reasoning in the spirit of Modigliani-Miller, see also: Wallace (1981))

Benchmark: Irrelevance of open-market operations

Irrelevance result: Comments and intuition - Remark II

Does the IRR-result not ignore fiscal effects of open-market operations?

No

- ightarrow CB can substitute base money for interest-bearing government debt
- \rightarrow Yet, at the zero bound this will not change the path of taxes consistent with intertemporal solvency
- \rightarrow Moreover, the evolution of total privately held public sector liabilities D_t remains unaffected because of the crucial assumption summarized in eq (16)

Benchmark: Irrelevance of open-market operations

Irrelevance result: Comments and intuition - Remark III

Does the IRR-result not contradict findings in the spirit of Auerbach and Obstfeld (2003) where permanent changes to the monetary base are effective at the zero bound?

No

- ightarrow The IRR-result stresses that expansionary policies are ineffective unless they change expectations about the conduct of MP when the zero bound is no longer binding
- ightarrow Under a standard Taylor-rule, for example, the increase in the monetary base would not be permanent, ie it would be reversed as soon as the zero bound is no longer binding
- → Auerbach and Obstfeld (2003) in line with the insight that the zero bound constraint, as long as it is binding, can only be mitigated through a **credible** commitment regarding an expansionary monetary policy in the future

Forward guidance

How to restore effectiveness of monetary policy in the Eggertsson-Woodford economy? Forward guidance

→ At the zero bound constraint, effectiveness of monetary policy to be restored through a **credible commitment regarding future monetary policy**, ie monetary policy has to be more expansionary when **the zero bound is no longer binding**

Forward guidance

Example: Zero bound constraint binds for 15 quarters; **Inflation targeting** rule $(\pi^* = 0)$ vs. **Optimal policy** (with commitment to stay expansionary after the zero bound ceases to bind)

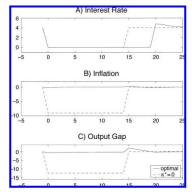


Figure 1. Responses to an Exogenous Disturbance that Lowers the Natural Rate of Interest from 4 Percent to -2 Percent

Forward guidance

Implications:

- → **Pricel-level targeting rule** is a good proxy for optimal rule, while inflation targeting rule is not (since the latter treats target misses as bygones are bygones)
- \rightarrow CB purchases of assets with longer maturities can be indirectly effective via **signalling effects** (to the extent that the reversal of such purchases during the exit may be perceived as costly)
- → in general: forwardlooking communication is crucial

Policy options beyond the benchmark economy

What is needed to depart from Eggertsson-Woodford benchmark economy such that the size and composition of CB balance sheets become relevant?

Curdia and Woodford (2011) offer a minimum set of assumptions:

- Needed is some non-trivial heterogeneity among private agents in terms of financial imperfections such that intermediaries matter for allocation of resources
- Specific assumption: private sector consists of borrowers and savers; financial contracting feasible only via specialized intermediaries
- If private intermediation sufficiently disrupted, CB can step in during emergencies as intermediary and 'credit policy' (ie targeted CB interventions in impaired market segments) becomes an effective tool, alongside (standard) interest rate policy and reserve-supply policy
- Credit policy to be more effective than quantitative easing in its narrow sense (ie expansions of base money used for purchases of sovereign debt)
- Exit considerations from credit policy to be separated from decisions on policy rates